Opening of Ota City Den-enchofu Seseragi Hall



Ota City Den-enchofu Seseragi Park is a space appreciated for its rich natural environment of water and greenery. A new cultural facility named "Ota City Den-enchofu Seseragi Hall" opened there on January 16, 2021.

It was designed by the internationally renowned architect Kengo Kuma based on the concept of "an engawa (veranda for resting) in the forest."

Multi-Purpose Rooms and Meeting Rooms

These rooms can be reserved for learning activities, hobbies (such as music or painting), or events.

Book Service Corner

Materials in Ota City Libraries can be reserved, received, and returned at the Book Service Corner.

Common Space

The Common Space provides a place to relax while taking in the natural beauty of Seseragi Park. It is also the perfect setting for reading. Free Wi-Fi service is available.

Kids Space

The Kids Room is equipped with a diaperchanging table so parents can enjoy a stroll with their small children with peace of mind. There are also chairs and tables that children can use for reading.

Café

The Café serves bread, coffee, and serves meals.



Multi-purpose Room 1



Japanese-style Room



Meeting Room



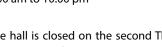
Cafe

Reception hours

9:00 am to 7:00 pm

Hall hours

9:00 am to 10:00 pm



Scheduled closed days

The hall is closed on the second Thursday of each month (the following day if that Thursday is a national holiday) and the yearend and New Year's holidays (December 29 to January 3)



Ota City Den-enchofu Seseragi Hall 1-53-12 Den-enchofu, Ota-ku © 03-3722-5192 FAX 03-5755-5295 URL https://www.den-en-seseragi.jp/

Dog Registration and Rabies Vaccinations

If you are a dog owner, you must comply with the following items in accordance with the Rabies Prevention Act.

- (1) If your dog is at least 91 days old, you must register the dog with the mayor and receive a dog license tag within 30 days of the day that your ownership of the dog began.
- (2) Your dog must be vaccinated against rabies once a year. Furthermore, you must submit a vaccination certificate issued by a veterinarian to the mayor and receive a vaccination tag.
- (3) You must make sure that the dog license tag and vaccination tag that were issued by the mayor are worn by your dog at all times.

Dog license tag



Registration fee: 3,000 yen

2021 vaccination tag



2 Ota City will hold the "2021 Community Rabies Vaccination" program.

Capacity All dog owners The 10-day period between Saturday, When April 10 and Monday, April 19, 2021 How to Bring your dog to a veterinary hospital during the program period. Where apply Designated veterinary hospitals in Ota City 3,750 yen Sanitation and Public Health Division Cost Covers the rabies vaccination fee (3,200 yen) **Inquiries** ☎ 03-5764-0670 FAX 03-5764-0711 and vaccination tag issuance fee (550 yen)

Important requests to all dog owners!

- Be sure that your dog wears its dog license tag and vaccination tag.
- · Always clean up after your dog responsibly.
- Have your dog relieve itself before going on a walk.
- Keep your dog securely on a leash whenever you are outdoors.
- Keep your dog securely on a leash whenever you are in a public park.
- Keep your dog out of children's parks and playgrounds.
- If your dog bites someone, you must report the bite to a Public Health Center.
- Keep a store of necessary dog supplies on hand in preparation for a disaster or other emergency.



Return of Medical Expenses after Loss of Eligibility for National Health Insurance

If you join your company's health insurance scheme or move out of Ota City, be sure to provide notification that you will leave the Ota City National Health Insurance program and return the insurance card that Ota City issued to you.

Joining your employer's health insurance scheme or moving out of Ota City will cause you to lose your eligibility for the Ota City National Health Insurance program from the date that you joined the other scheme or moved. Consequently, you may no longer use the insurance card for the Ota City program.

If you visit a medical facility using the Ota City program's insurance card without eligibility, you will be required to return the portion of the medical expenses that were covered by Ota City (between 70% and 80% of the total medical expense) and personally make a claim for that portion with your new health insurance scheme.

If you will visit a medical facility before your new insurance card is issued, please consult with the health insurance scheme that is processing your card and notify the medical facility that your card is still being processed.

Inquiries

National Health Insurance Benefit Section, National Health Insurance and National Pension Division

☎ 03-5744-1211 FAX 03-5744-1516



Please Follow the Waste Disposal Rules

Your household produces waste and recyclables every day. But think for a moment. Is it possible you are sorting it incorrectly, even though your intentions are good? Or are you sorting it with only a vague idea of the correct way?

Let's look at some typical examples of waste sorting that is often done incorrectly. Please take a moment to reexamine how you sort and dispose of waste and recyclables.

1 Bulky waste

In general, an item measuring 30 cm or more on a side is considered bulky waste. It is still considered bulky waste even if you break it apart or put it into a bag.





2 Differences in material

The disposal method changes depending on the item's materials and the percentages of those materials. Use the disposal method for the material that comprises the largest part of the item.

Take hangers, for example...

Combustible waste



Hangers largely made of plastic or wood

Noncombustible waste



Hangers largely made of metal

3 Sorting and disposal of bottles

Among recyclables, bottles cause a particularly large amount of confusion. A bottle's disposal method is determined by the substances (both type and amount) that are on it.

With food or drink residue

Juice bottles, etc.

Recyclable waste

Rinsed and clean



With oily residue

Bottles for cosmetics, cooking oil, etc.

Noncombustible waste

· Not recyclable even if washed







A little attention to your disposal of trash and recyclables will help keep your neighborhood clean and reduce garbage. Please see Ota City's pamphlet titled "How to dispose and separate your waste and recyclable waste" if you have questions about the sorting and disposal of items not mentioned above.

"How to dispose and separate your waste and recyclable waste" is also available in six foreign languages (English, Chinese, Korean, Tagalog, Nepali, and Vietnamese).

Inquiries

Recruiting Cool OTA-KU Ambassadors for 2021

Ota City is recruiting "Cool OTA-KU Ambassadors" to publicize Ota City and its attractions.



Basic details

Eligibility

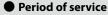
Foreign nationals who are at least 18 years old and who live, work, or attend school in Ota City

OpeningsAbout ten

What ambassadors do

- (1) Use social media, personal connections, and other means to spread the word about what makes Ota City special
- (2) Participate in events and programs organized by Ota City (Activities held during 2020 included small-scale events and local training programs.)

Being a Cool OTA-KU Ambassador brings opportunities to get to know Ota City better and meet a variety of people. Why don't you make your mark in Ota City as one of the team? We look forward to receiving your application.



July 2021 to March 2023 (scheduled)

Deadline

Applications must be received by 5:00 pm on Friday, May 14, 2021.

How to apply

Apply by personally bringing in an application form or sending it by post, fax, or email.

Website

http://www.city.ota.local/kokusaitoshi/ambassador_bosyu2021.html

Please ask for more information.



Inquiries

Internationalization and Multiculturalism Promotion Division

☐ 03-5744-1227 FAX 03-5744-1323 E-mail kokusai@city.ota.tokyo.jp

Katsu Kaishu Memorial Museum Special Exhibit

Kokichi: The Father who Gave us "Katsu Kaishu"

Katsu Kaishu's father, Kokichi (also called Musui), came to be known as a larger-than-life figure.

Commemorating 170 years since his death, the Katsu Kaishu Memorial Museum presents Kokichi's life, which greatly influenced Kaishu's character development, and his fascinating personality.

Numerous materials associated with Kokichi will be exhibited, including some shown for the very first time!

We look forward to seeing you!




Friday, March 19, to Sunday, June 27, 2021

- Museum hours: 10:00 am to 6:00 pm
- * Closed Mondays (the following day if Monday is a national holiday)
- * The museum will be closed between Monday, March 15, and Thursday, March 18, for exhibit changeover.



■ Admittance fee: General: 300 yen Elementary and junior high school students: 100 yen (Various discounts are also available.)



Katsu Koretora (Kokichi) Wabijoan



Furyorojigasan

Inquiries

Katsu Kaishu Memorial Museum

103-6425-7608 FAX 03-6425-7610

E-mail kaishu@city.ota.tokyo.jp

URL https://www.city.ota.tokyo.jp/shisetsu/hakubutsukan/katsu_kinenkan/index.html